#### 2nd Class Teaching and Learning Notes update 15th-19th June 2020

Hello 2nd class students, parents and guardians,

We hope that you are all keeping safe, well and happy at home.

**Zoom Gatherings:** We can't wait to catch up with everyone at our weekly Zoom gathering. Please let us know if your child would like to present work/a skill/ art. We look forward to our next call this week:

• Thursday 18th June at 10:00am to share work.

**STEM Challenge:** We are inviting everyone to take part in our STEM challenge for the month of June. Attached you will see a collection of different tasks that you can try out either individually or as a family together. We have also added some tips on working scientifically. We hope you enjoy taking part and don't be afraid to fail, these challenges are all about trail and error and being able to learn from what you have done. If you complete a task and feel like you want to share it during an assembly, be sure to get in touch so we can add it to our weekly programme. Be sure to update us on your progress at homelearning@firhouseetns.ie with STEM Challenge in the subject bar.

**Schoolwork:** Below is the work for the week ahead. Do your best with this work but we understand it might be difficult to do it all. The three most important things you can do are: do lots of reading every single day, practise your spellings every week and revise your tables regularly.

**Google Classroom:** We will continue to plan work for students using our current format, however, you can now upload some of this work to Google Classroom where your child's teacher can see and review it. This weeks structure for Classroom:

- Daily maths quiz
- Daily visual literacy challenge
- A writing activity spelling story
- Short Gaeilge phonics quiz on Friday

**Contacting Teacher/Sending in Work:** Remember you can share your work, or any other activity/ active challenge/project you have completed, with your teacher using

- Google Classroom: Either upload a photo of the work or create the work using online documents
- The email address homelearning@firhouseetns.ie
  - o If using this email address, please let us know if you would like to share your work with just your teacher, or if you would like some of it shared on the school website.

Please get in touch if you need any further advice or support.

Very best wishes to you and your families, Celine and Sarah

#### **Maths**

- Revision:
  - Worksheet 1: The Calendar
  - Worksheet 2: Addition and Subtraction
  - Worksheet 3: Money
  - Worksheet 4: Two Step Problems
  - Worksheet 5: Time
- Mental Maths:
  - A short maths guiz will be uploaded to Google Classroom everyday.
- Tables:
  - Everyday revise addition and subtraction tables for any number between 1-12. Say them aloud and if possible, ask someone to quiz you at home!

#### **English**

- Spellings: See spelling list in box below.
  - Write each word 3 times.
  - Write a spelling story <u>using at least 8 spellings</u> and upload it to Google Classroom, if possible. In your story, underline the words from your spelling list so they stand out

Rule: /ture/	shook	pic <u>ture</u>	na <u>ture</u>	frac <u>ture</u>	mouse
sounds like 'ch-er'	often	fu <u>ture</u>	crea <u>ture</u>	adven <u>ture</u>	mice

- Writing:
  - Worksheet 6: Reading Comprehension The Solar System
  - Worksheet 7: Space Fill in the gaps
  - Worksheet 8: Grammar: Opposites
  - Worksheet 9: Riddles

\*Please remember full sentences, capital letters and full stops!
Please try to use your best cursive handwriting too!

- Reading:
  - Read as much as you can! Read in your head or aloud for someone for at least 10 minutes everyday.
- Visual Literacy:
  - o Daily challenge on Google Classroom

#### **Gaeilge**

- Our topic is An Samhradh (Summer):
  - o Draw a nature scene and label it. Write three sentences about it. More details below.
- Reading: Use Google Classroom to read and listen to videos about how d, f, g, s, t sound in Irish
  - Choose one book to read each day. After listening to each word, say it out loud. After a few goes, challenge yourself to read the book without the voiceover.
- On Friday, complete a short Gaeilge phonics quiz on Google Classroom based on these books

#### **Project:**

- We will be learning about the solar system for the next fortnight! Your task is to recreate the solar system using materials in and around your home. It could be by using stones and pebbles or balling up coloured paper. Be as creative as you can. You have until the 26th June to do this.
- Learn to name the planets. Does anyone at home know a trick to help you remember them? (Clue below)

### The Calendar

	December								
Sunday	Monday	Tuesday	Wednesday	Thursday	Friday	Saturday			
			1	2	3	4			
5		7	0.0	q		11			
	13		15						
19		21			24				
	27			30	31				

#### Fill in the missing dates in the month of December.

1.	What	day	of	the	week	İS	8th	of	December?	
----	------	-----	----	-----	------	----	-----	----	-----------	--

- 2. What day of the week is 20th of December? \_\_\_\_\_
- 3. How many Thursdays are there in the month? \_\_\_\_\_
- 4. What date is the last Saturday of the month? \_\_\_\_\_
- 5. What date is the third Wednesday of the month?
- 6. On what day of the week is Christmas Day? \_\_\_\_\_
- 7. How many days are there in two full weeks? \_\_\_\_\_
- 8. What date is 4 days later than the 9th? \_\_\_\_\_
- 9. What date is 5 days earlier than the 21st?

#### B. This chart below shows the months and the seasons.

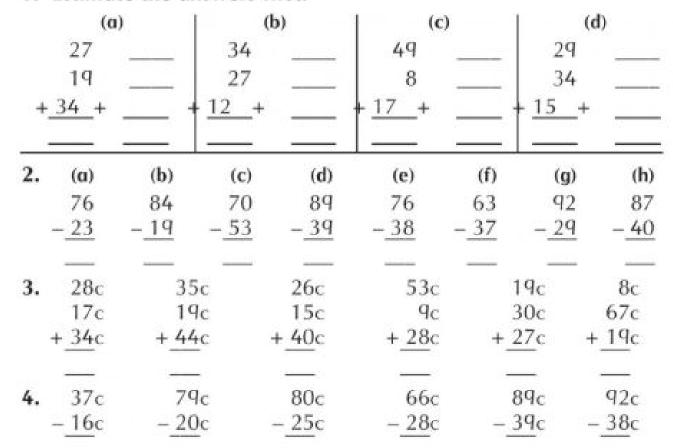


- How many months are there in a year? \_\_\_\_\_
- What is the first month of the year? \_\_\_\_\_
- 3. What is the last month of the year? \_\_\_\_\_
- 4. The sixth month of the year is \_\_\_\_\_.
- 5. The ninth month of the year is \_\_\_\_\_.
- 6. How many seasons are there in the year? \_\_\_\_
- 7. April is in the season of \_\_\_\_\_\_.
- 8. Next season will be Summer. Last season was \_\_\_\_\_.
- 9. It is now 8th March. Jill's birthday will be in exactly 5 months time. When is her birthday? \_\_\_\_\_

#### Worksheet 2:

### **Addition and subtraction 3**

#### 1. Estimate the answers first.

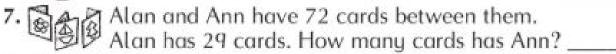


# 5.

The newsagent sold 17 cards on Monday, 9 cards on Tuesday and 18 cards on Wednesday. How many cards was that altogether? \_\_\_\_



There were 85 lollies in a jar. The shopkeeper sold 38 of the lollies. How many lollies were left? \_\_\_\_



8. Find the difference between 26 and 73. \_\_\_\_


9. What must I add to 38 to make 65? \_\_\_\_\_

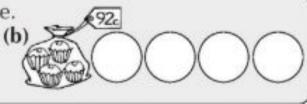
10. Take 47 from 92. \_\_\_\_

#### Worksheet 3:

### Money 3

A. Name the coins used to buy these.





#### 2. Complete this table.

I had	25c	30c	45c	56c	64c	72c	80c	95c
1 spent	12c	16c	28c	27c	33c	25c	46c	37c
I have left								

#### 3. What is the value of each of these?

- (a) seven 10c coins \_\_\_\_
- (b) four 20c coins \_\_\_\_
- (c) eight 5c coins







#### 4. Complete this table.

I had	40c	28c		88c	93c	60c		
I spent			16c	59c			48c	56c
I have left	12c	5c	34c		78c	39c	37c	39c

One hundred cent make one euro.

We write one euro like this —  $\in 1$  or  $\in 1.00$ .







#### 5. Write these amounts using the € sign.

- (a) 109c = € (b) 117c = € (c) 138c = €
- (d) 140c = €\_\_\_\_ (e) 195c = €
- (f) 174c = €\_\_\_\_\_

#### Write each of these amounts as cent.

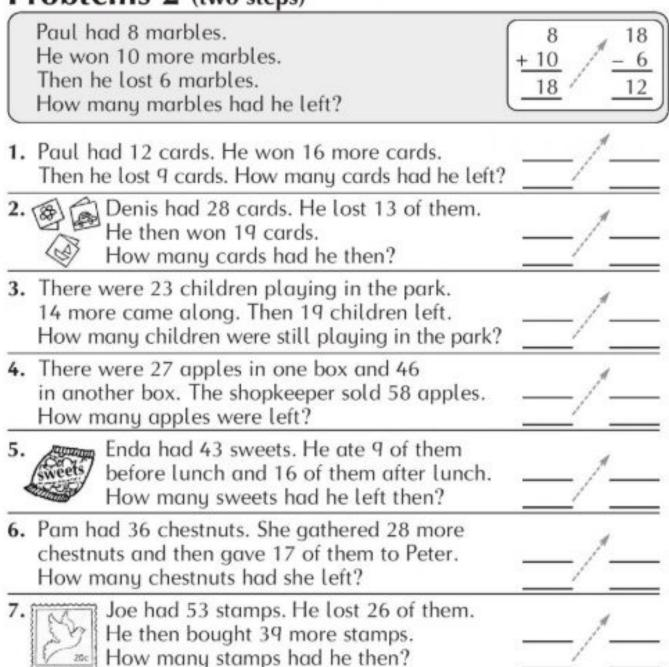
- (a) €1.06 = \_\_\_\_c (b) €1.53 = \_\_\_c (c) €1.60 = \_\_\_c
- (d) €1.76 = c (e) €1.50 = c (f) €1.08 = c

### Problems 2 (two steps)

8. There were 65 people on the bus.

At the next stop, 17 got off and 23 got on the bus.

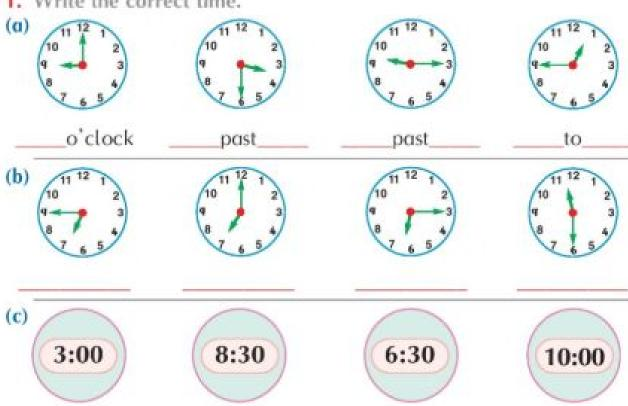
How many people were on the bus then?



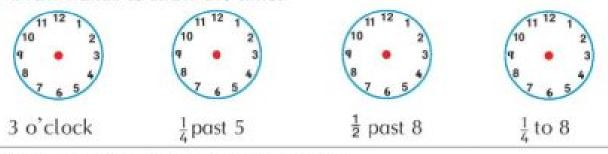
#### Worksheet 5:

## Look back 👯

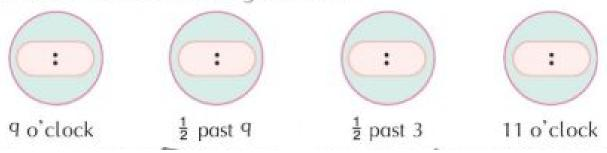
1. Write the correct time.



2. Draw hands to show the time.



3. Write the time on each digital watch.







#### Theme: Space @ The Solar System

Earth is one of the eight planets in our solar system. All eight planets go round (orbit) the sun. The sun is the biggest object in our solar system. The smallest planet is Mercury and it is closest to the sun. The biggest planet is Jupiter. The planet that shines the brightest is Venus. The biggest volcano in our solar system is on the planet Mars. The lightest planet is Saturn and it has rings round it. The planet Neptune is blue and is farthest away from the sun. The planet Uranus rolls round the sun on its side. The planet Earth spins round the sun.



- Name the planets. Start with the planet that is closest to the sun.
  - 1. M

3.

4.

5.

6.

7.

8.

- Read the clue about each planet. Write the correct name.
  - This planet is a lovely blue colour:
  - We live on this planet:
  - 3. This planet is closest to the sun:
  - 4. This is the biggest planet:
  - This planet rolls round the sun on its side:
  - 5. This planet has the biggest volcano:
  - 7. This planet shines the brightest:
  - 8. There are rings round this planet:

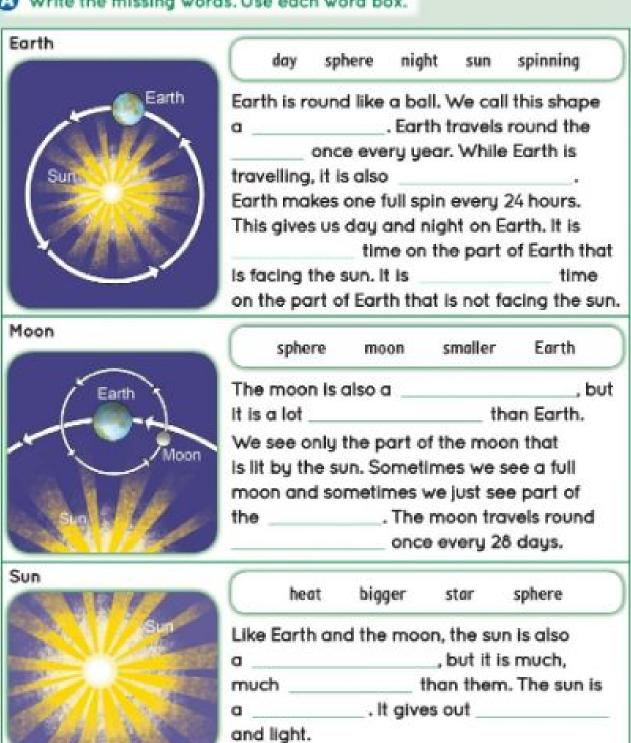
### Theme: Space @ Earth, Moon and Sun

The moon travels round Earth, Earth travels round the sun. While Earth is travelling, it is also spinning. This is how we get day and night.





Write the missing words. Use each word box.



#### Worksheet 8:

#### Fun Page (4)

Boy is opposite to girl. Man is opposite to woman.

We can say the following: boy is to girl as man is to woman.

Finish the following sentences in the same way.

Use the wordbox to help you.

	kitten	The second secon	rich daughter				hand
1.	Sailor is t	o navy a	5	i	s to arm	y. /	To a second
2.	Dog is to	pup as c	at is to			4	A
3.	Drink is to	thirsty o	35		is to hu	ngry.	THE PARTY OF THE P
4.	Gun is to	shoot as	knife is to				1
5.	Sight is to	eye as		is t	o ear.		( P
6.	Long is to	short as	fat is to	-70000		4	1000
7.	Old is to	new as _		is to	poor.	1	- Re
8.	Aunt is to		a:	s uncle is	to neph	iew.	A
q.	Aeroplane	e is to ski	y as ship i	s to			~CCC
10.	Foot is to	sock as		is t	o glove.		021101200
11.	Hand is to	fingers	as foot is	lo	1000		(00000000)
12.	Father is t	o son as	mother is	to		466	

#### **Animal Sounds**

Fill in the noises or sounds that the following creatures make. Use the wordbox to help you.

	brays	howls	barks talks	squeaks trumpets	100000	hums	gobbles
1.	A cat			2.	A dog		
3.	A bee	8		4.	A donkey		
5.	A mouse	2		6.	A duck		
7.	A turkey	B 7		8.	A wolf		
q.	A huma	n		10.	An elepha	nt _	

#### Riddles









#### A. Answer these riddles.

I am far away.

Sometimes you cannot see me.

I twinkle in the sky.

l am a \_\_\_\_\_\_.

I keep you warm.

I have five fingers.

You wear me on a cold day.

I am a \_\_\_\_\_\_.

You can see through me.

I can be opened and closed.

I am made of glass.

I am a \_\_\_\_\_.


I can fly.

I make a buzzing sound.

I make honey in my home.

I am a \_\_\_\_\_.

#### B. Make up your own riddle. Draw a picture.



#### C. Answer these riddles.

What has legs but cannot walk?

What has hands but no fingers?

What gets bigger as you take more away from it?

What roars but has no mouth?









#### Gaeilge:

Téama: Nádúr Theme: Nature

Activity: Go on a nature walk and focus on what you see and hear. Draw a picture of an outdoor area you saw and label it with the matching vocabulary. Then write 3 sentences about what you saw and heard.

Abairtí (Sentences):	Foclóir (Vocab	<u>ulary):</u>	
Chonaic mé (I saw)	crann	(tree)	
Chonaic me (1 saw)	bláthanna	(flowers)	
	féar	(grass)	
2	plandaí	(plants)	
	éan	(bird)	
Chuala mé (I heard)	loch	(lake)	
, ,	lochán	(pond)	
	an fharraige	(the sea)	
	abhainn	(river)	

For example: Chonaic mé crann. Chuala mé abhainn. Chonaic mé plandaí.

A note on vocabulary and pronunciation: remember, you can find new words and listen to the pronunciation of individual words in Irish on the online dictionary site: <a href="https://www.teanglann.ie/ga/">https://www.teanglann.ie/ga/</a> or to individual words and phrases on the Trinity College Dublin website at <a href="https://www.abair.tcd.ie">https://www.abair.tcd.ie</a>

**Project:** 

### Remember the Planets

Here is a quick way of remembering the names and order of the planets.

Challenge: Write your own mnemonic to remember the order of the planets!